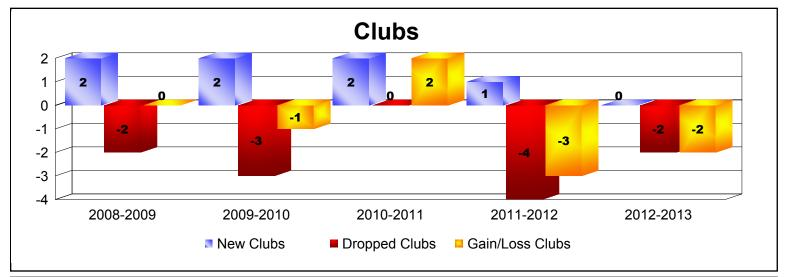
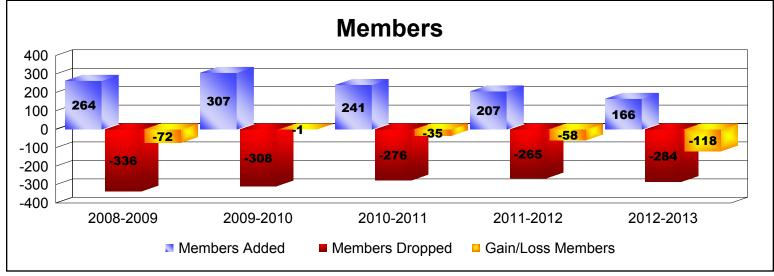
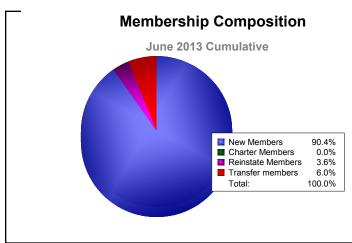
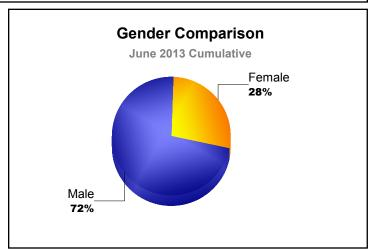
District 41 As of June 2013 Cumulative

Year	New Clubs	Dropped Clubs	Gain/ Loss Clubs	New Members	Charter Members	Reinstate Members	Transfer Members	Total Member Added	Total Members Dropped	Gain/ Loss Members
2008-2009	2	-2	0	195	47	9	13	264	-336	-72
2009-2010	2	-3	-1	190	81	12	24	307	-308	-1
2010-2011	2	0	2	163	59	11	8	241	-276	-35
2011-2012	1	-4	-3	168	24	5	10	207	-265	-58
2012-2013	0	-2	-2	150	0	6	10	166	-284	-118
Average	1	-2	-1	173	42	9	13	237	-294	-57









MBR0065 Page 1 of 1 9/12/2013 11:20:53AM